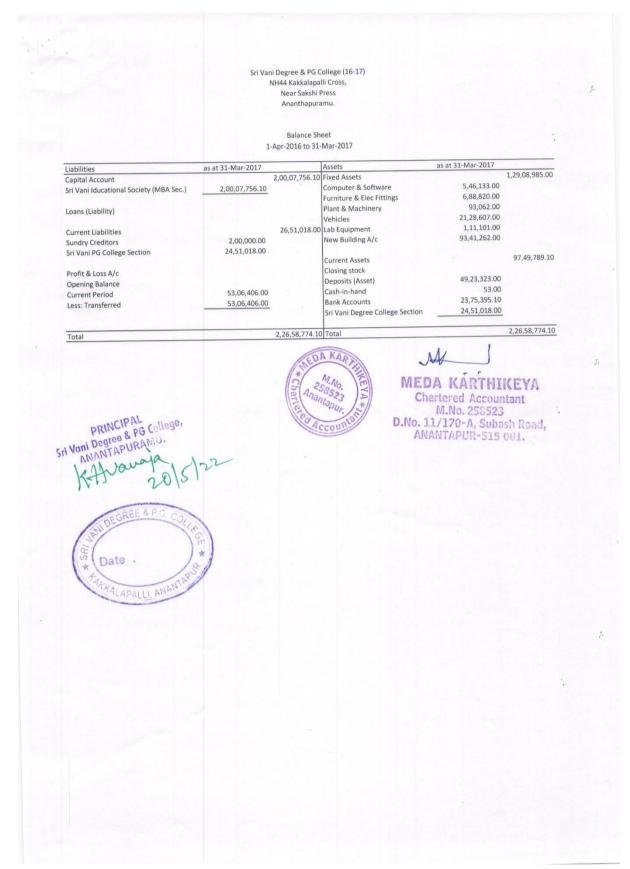
**Audited Financial Statements for the Year 2016-17** 

#### for the Year 2016-17

	Sri Vani Degree & PG Colle NH44 Kakkalapalli C Near Sakshi Pres	ross	
	Ananthapuramu		
	Income & Expenditur	e A/C	
	1-Apr-2016 to 31-Mar		
	(Including Salaries & Depr 1-Apr-2016 to 31-Mar-2017	eciations)	1-Apr-2016 to 31-Mar-2017
Pariculers	Total Total	Pariculers	Total Total
Direct Expenses		Direct Incomes	1,32,90,216.00
Accounting Charges	20,000.00	Interest on Bank FD's	3,78,257.00
Admission Expenses	2,20,260.00	Misc.Income	8,230.00
Avertaisement	33,660.00	Tution fee	1,29,03,729.00
Advocate fee	10,000.00		
Audit Fees A/C	25,000.00		
Bank Charges	, 3,730.00		
Bus Diesel Expenses	3,62,300.00		
Bus Repair & Maintaince	1,71,118.00		
Celebrations	10,141.00		
Computer Maintainance	24,693.00		
Depreciation	10,69,981.00		
Electricity Bills	91,926.00		
Examination Expenses	1,39,266.00		
Extra Cirricular activities Expenses	30,000.00		
Fee & License	3,31,433.00		
nsurance	2,09,238.00	1	
ab Maintainances	36,110.00		
Medical Expenses( O.Arun Kumar)	2,33,635.00		
Misc. Expenses	19,426.00	Constant State	
Paper Bill	2,900.00	A STATE OF STREET	
Petrol Expenses	7,764.00		
Printing & Xerox	36,935.00		
Proffesional charges	25,000.00		
Refreshment Charges	354.00		
Repaires and Maintainance	25,199.00		
Salaries	45,65,271.00		
Salaries S.K.U Affiliation Charges	46,960.00		
Sports Expenses	15,575.00	A CONTRACT OF	
Sports Material	8,215.00		
Sports Material	25,647.00		
Teliphone Charges	50,182.00		
Travelling Charges	15,137.00		
	1.01,654.00		
Water Expenses	1.01,034.00 15,100.0	0	
Indirect Expences			
TCS	15,100.00 <b>53,06,406.0</b>	0	
Excess of income over Expenditure Total	1,32,90,216.0		1,32,90,216.00
DOINT PAL			
Sa Vani Degree & PG Colled	EDA KARS	M	4
PRONTADURA		F. JE	
KH Manal		MED/ Char	A KARTHIKEYA
1103 Vanadad	Charles Anones	Char	rtered Accountant
-1.	22 harver		M No ocoros
2015	CC Set Mur.	S	M.No. 258523
10	Account	D.NO. 11	/170-A, Subash Road,
	Constanting of the second s	ANA	NTAPUR-515 001.
NDEGREE & P.G. CO			
EF & P.G. Ci			
FOREL	LEC .		
	1m		
No.	1 W		
1-1	12		
Date .	STOR STOR		
1 * 1	1. The		
TAK AN			
TAKKALAPAITIAN	The second s		
and the second			

#### **Audited Balance Sheet for the Year 2016-17**



## Audited Schedules for the Year 2016-17

# F.Y 2016-17

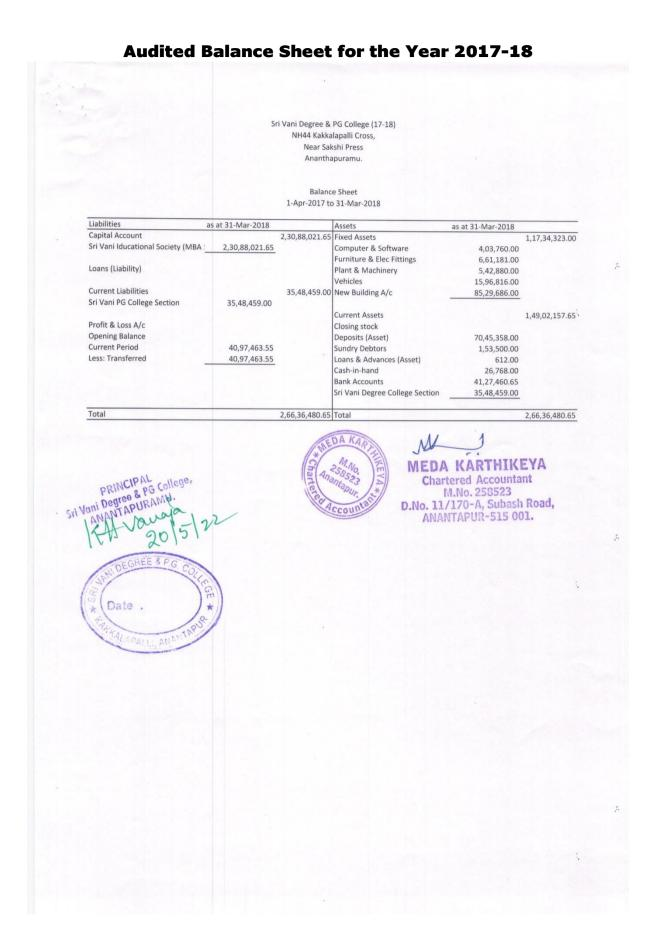
		Sri Vani	Degree & PG Colle	ege Books			
	F		HEDULE & DEPRE	CIATION THERE	ON		WDV AS ON
S.No DESCRIPTION OF ASSETS	RĄTE	WDV AS ON 01.04.2016	ADDITIONS	DEDUCTIONS	TOTAL	DEPRECIATION	31.03.2017
BLOCK "A" (Computers) 1 Computers	60%	333.00	7,80,000.00		7,80,333.00	2,34,200.00	5,46,133.00
BLOCK "B" (Furniture) 1 Furniture (04.09.14) 2 Library Books (Affter Sep '14) 3 Water Filter	10% 10% 10%	1,48,311.00 1,09,793.00 16,038.00 2,74,142.00	4,237.00		4,63,541.00 1,14,030.00 16,038.00 5,93,609.00	11,261.00 1,604.00	4,22,649.00 1,02,769.00 14,434.00 5,39,852.00
BLOCK "C" (Plant & Machinery) 1 Fire Extinguishers	15%	1,43,656.00 23,514.00			1,75,256.00 23,514.00		19,987.0
2 Submersible Pump (25.7.14) 3 Bus (No. Ap 02 tc 9882)	15% 15%	8,30,875.00	15,37,690.00		15,37,690.00 8,30,875.00		7,06,244.0
4 Bus (No. Ap 02 TC 9155)(14.7.14) 5 Lab Equipment	15% 15% 15%	69,962.00			1,25,782.00 79,000.00	5,925.00	73,075.0
6 Xerox Machine	1370	10,68,007.00	17,04,110.00	)	27,72,117.00	2,90,379.00	24,81,738.0
BLOCK "D" 1 New Buliding A/c	10%	72,64,976.00		7,175.0	98,32,907.00	4,91,645.00	93,41,262.0
GRAND TOTAL		86,07,458.0	0 53,78,683.0	0	1,39,78,966.0	0 10,69,981.00	1,29,08,985.0



**Audited Financial Statements for the Year 2017-18** 

## Audited Income and Expenditure Satetement for the Year 2017-18

1 1 1				
12 8				
	Sri Vani Degree & PG	College (17-18)		
	NH44 Kakkalap	alli Cross		
	Near Sakshi			
	Ananthapu			
	Income & Expen			
	1-Apr-2017 to 31			
	(Including Salaries &	Depreciations)		
	1-Apr-2017 to 31-Mar-2018		1-Apr-2017 to 31-Mar-2018	
Pariculers	Total Total	Pariculers To	otal Total	
Direct Expenses	82,27,14	1.45 Direct Incomes	1,23,24,605.00	
Admission Expenses	4,41,877.00	Interest on Bank FD's	4,61,889.00	
Avertaisement	17,880.00	Misc.Income	.,	
Audit Fees A/C	30,000.00	Tution fee	1 18 62 716 00	
Bank Charges	13,137.00	-	1,18,62,716.00	
Building Repairs ana Maintainance	31,725.00			
Bus Diesel Expenses	22,700.00			
Bus Repair & Maintaince				
Bus Insurance	1,92,584.00			
	2,52,656.00			
Computer Maintainance	750.00			
Depreciation	16,00,322.00			
Diesel Expenses	2,29,310.00			
Electricity Bills	1,16,083.00			
Electric Repaires & maintanance	31,200.00			
Exame fee paid to SKU	35,840.00			
Examination Expenses	1,06,969.05			
Lab Maintainances	43,765.00			
Misc. Expenses				
Motor Repaires	30,478.00			
Muncipal Tax	100.00			
	, 2,27,366.00			
NCC Expences	9,666.00			
Office Maintanance A/C	31,541.00			
Paper Bill	640.00			
Practical Expences	74,086.00			
Petrol Expenses	350.00			
Printing & Xerox	4,360.00			
Refreshment Charges	100.00			
Repaires and Maintainance				
Salaries	200.00			
	43,28,524.40			
Affiliation Charges	80,000.00			
S.K.U.Bills	10,030.00			
Sports Expenses	18,750.00			
Fire Renewal	8,530.00			
Stationery	47,775.00			
Teliphone Charges	15,200.00			
Travelling Charges	16,900.00			
UDF fees		The second se		
Water Expenses	74,666.00			
	81,081.00			
ndirect Expences				
Excess of income over Expenditure	40,97,463			
Fotal	1,23,24,605	.00 Total	1,23,24,605.00	
PRINCIPAL mi begree & po college, mi begree & po college, ANANTAPURANU ANANTAPURANU ANANTAPURANU ANANTAPURANU ANANTAPURANU Bate . FathraLAPALU, ANANTAR		MEDA MEDA MEDA MEDA MEDA MEDA MEDA MEDA	KÁRTHIKEYA ed Accountant lo. 258523 70-A, Subash Road, APUR-515 001.	
ALL TATION AND WANTAND				



## Audited Schedules for the Year 2017-18

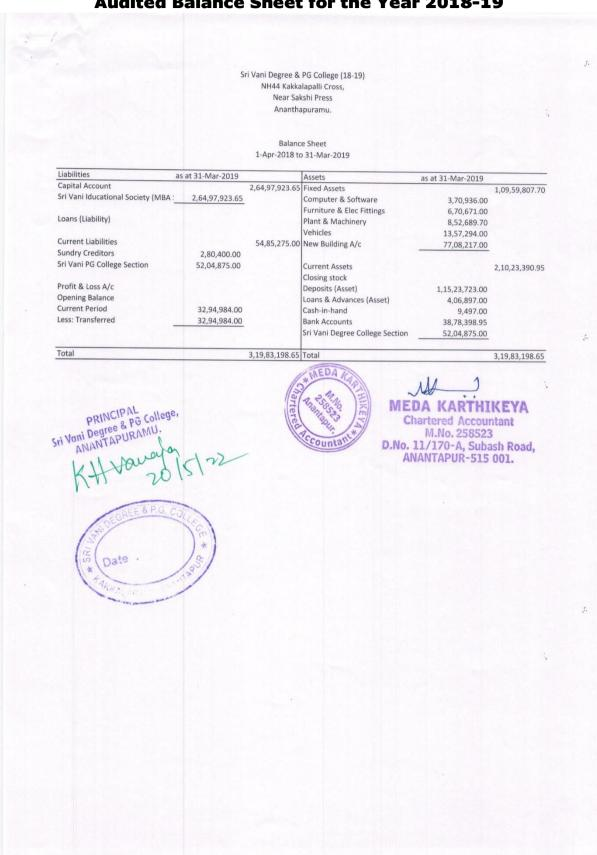
			egree & PG Col				
	F	IXED ASSETS SCH	EDULE & DEPR	ECIATION THERE	ON		
S.No DESCRIPTION OF ASSETS	DATE	WDV AS ON					WDV AS ON
BLOCK "A" (Computers)	RATE	01.04.2017	ADDITIONS	DEDUCTIONS	TOTAL	DEPRECIATION	31.03.2018
1 Computers	400/	F 46 433 00					
	, 40%	5,46,133.00	95,100.00		6,41,233.00	2,37,473.00	4,03,760.0
BLOCK "B" (Furniture)							
1 Furniture (04.09.14)	10%	4,22,649.00	1,87,015.00		6,09,664.00	53,966.00	5,55,698.0
2 Library Books (Affter Sep '14)	10%	1,02,769.00			1,02,769.00	10,277.00	92,492.0
3 Water Filter	10%	14,434.00			14,434.00	1,443.00	12,991.0
		5,39,852.00	1,87,015.00		7,26,867.00	65,686.00	6,61,181.0
BLOCK "C" (Plant & Machinery)							
1 Fire Extinguishers	15%	1,48,968.00	0.00		1,48,968.00	22,345.00	1,26,623.0
2 Submersible Pump (25.7.14)	15%	19,987.00			19,987.00		16,989.0
3 Bus (No. Ap 02 tc 9882)	15%	14,22,363.00			18,78,607.00		15,96,816.0
4 Bus (No. Ap 02 TC 9155)(19.2.18)	15%	7,06,244.00		2,50,000.00	1,04,500.00		96,662.0
5 Lab Equipment	15%	1,11,101.00	1,60,045.00		2,71,146.00	.,	2,40,492.00
6 Inverter	15%		82,500.00		82,500.00		76,312.0
Bio - Metric	15%		22,000.00		22,000.00	1,650.00	20,350.0
6 Xerox Machine	15%	73,075.00			73.075.00	10,961.00	62,114.0
		24,81,738.00	2,64,545.00		24,96,283.00	3,56,587.00	21,39,696.00
BLOCK "D"					21,55,205.00	5,50,587.00	21,39,090.00
1 New Buliding A/c	10%	93,41,262.00	1,29,000.00		94,70,262.00	9,40,576.00	85,29,686.0
GRAND TOTA	L :	1,29,08,985.00	6,75,660.00	2,50,000.00	1,33,34,645.00	16,00,322.00	1,17,34,323.0



**Audited Financial Statements for the Year 2018-19** 

## for the Year 2018-19

Sri Vani Degree & PG Colle	ege (18-19)	
1-Apr-2018 to 31-Mar-2019		1-Apr-2018 to 31-Mar-2019
Total Total	Pariculers	Total Total
94,69,595.00		1,27,64,579.00
100.00		4,91,472.00
		1,22,73,107.00
144		
	a stall a she will be the	
	Primer College Coller	
	1.	
	a manager and a second	
18,088.00		
1,27,64,579.00	Total	1,27,64,579.00
A	KAR	11/ 1
Seb	12	
*	MAL ME	DA KARTHIKEYA
2 2 2		Chartered Accountant
ANU La Anal	ntan: 1*	
151	Pur Izli	M.No. 258523
lier	D.No	. 11/170-A, Subash Road,
	10000	ANANTAPUR-515 001.
13		
m		
*		
21		
3		
N T T		
/		
/		
	Sri Vani Degree & PG Colli. NH44 Kakkalapalli i Near Sakshi Pre Ananthapuram Income & Expenditu 1-Apr-2018 to 31-Mar-2019 Total Total Total 94,69,595.00 100.00 31,500.00 45,000.00 5,764.00 2,49,274.00 418,985.00 38,865.00 14,85,631.00 1,41,700.00 5,41,048.00 19,830.00 350.00 1,80,340.00 1,80,340.00 1,80,340.00 1,80,340.00 1,80,340.00 1,80,340.00 1,38,78.00 1,047.00 1,680.00 69,921.00 1,31,968.00 9,862.00 1,35,129.00 20,195.00 75.00 11,13,410.00 31,897.00 1,30,566.00 47,13,926.00 50,150.00 50,150.00 1,00,095.00 1,27,64,579.00	Sri Vani Degree & PG College (18-19) NH44 Kakkalapalli Cross Near Sakshi Press Ananthapuramu Income & Expenditure A/C 1-Apr-2018 to 31-Mar-2019 Total Total Pariculers 94,69,595.00 Direct Incomes 100.00 100.00 100.00 100.00 100.00 11terest on Bank FD's Tution fee 100.00 5,764.00 2,49,274.00 148,5631.00 14,47,00.00 5,41,048.00 19,830.00 11,803,400.00 13,878.00 11,680.00 69,921.00 13,378.00 11,31,968.00 9,862.00 13,31,290.00 20,195.00 13,31,290.00 20,195.00 13,31,908.00 13,00,66.00 447,13,926.00 13,51,29.00 20,195.00 13,130,056.00 447,13,926.00 13,00,665.00 447,13,926.00 13,00,065.00 13,00,055.00 13,00,055.00 13,00,055.00 13,00,055.00 13,00,055.00 13,00,055.00 13,00,055.00 13,00,055.00 10,00,095.00 13,00,055.00 10,00,095.00 10,00,00 10,00,095.00 10,00,00 10,00,00 10,00,00 10,00,00 10,00,00 10,00,00 10,00,00 10,00,00



#### Audited Balance Sheet for the Year 2018-19

## Audited Schedules for the Year 2018-19

2019-20

			egree & PG Co			A State of the	
	FL	XED ASSETS SCH	EDULE & DEPR	ECIATION THEF	REON		
S.No DESCRIPTION OF ASSETS	RATE	WDV AS ON 01.04.2018					WDV AS ON
BLOCK "A" (Computers)	RATE	01.04.2018	ADDITIONS	DEDUCTIONS	TOTAL	DEPRECIATION	31.03.2019
1 Computers	40%	4 03 700 00					
BLOCK "B" (Furniture)	40%	4,03,760.00	1,60,850.00	Sector Contraction	5,64,610.00	1,93,674.00	3,70,936.0
1 Furniture (04.09.14)	10%	5,55,698.00	12,010.00		5,67,708.00	56,771.00	5,10,937.0
2 Library Books (Affter Sep '14)	10%	92,492.00	72,000.00		1,64,492.00	16,450.00	1,48,042.0
3 Water Filter	10%	12,991.00	and the second second	A Start	12,991.00	1,299.00	11,692.0
		6,61,181.00	84,010.00		7,45,191.00	74,520.00	6,70,671.0
BLOCK "C" (Plant & Machinery)							
1 Audio Mic	15%	0.00	40,102.70		40,102.70	3,008.00	37,094.7
2 Fire Extinguishers	15%	1,26,623.00	0.00		1,26,623.00	18,993.00	1,07,630.0
3 Submersible Pump (25.7.14)	15%	16,989.00			16,989.00	2,548.00	14,441.0
4 Bus (No. Ap 02 tc 9882)							,
5 Bus (No. Ap 02 TC 9155)(19.2.18)	15%	15,96,816.00			15,96,816.00	2,39,522.00	13,57,294.00
6 Lab Equipment	15%	2,40,492.00	3,35,504.00		5,75,996.00	68,587.00	5,07,409.0
7 Projecter	15%	0.00	35,999.00		35,999.00	2,670.00	33,329.0
8 Inverter	15%	76,312.00	0.00		76,312.00	11,447.00	64,865.0
9 Bio - Metric	15%	20,350.00	0.00		20,350.00	3,053.00	17,297.0
10 Thumb Scanner	15%	0.00	4,650.00		4,650.00	698.00	3,952.0
11 UPS	15%	0.00	15,000.00		15,000.00	1,125.00	13,875.0
12 Xerox Machine	15%	62,114.00			62,114.00	9,317.00	52,797.0
	199	21,39,696.00	4,31,255.70		25,70,951.70	3,60,968.00	22,09,983.7
BLOCK "D"						5,55,555.00	22,05,533.7
1 New Buliding A/c	10%	85,29,686.00	35,000.00		85,64,686.00	8,56,469.00	77,08,217.0
GRAND TOTAL :		1,17,34,323.00	7,11,115.70	0.00	1,24,45,438.70	14.85.631.00	1,09,59,807.7



**Audited Financial Statements for the Year 2019-20** 

#### for the Year 2019-20

		ree & PG Colleg Kakkalapalli Cre				
		ear Sakshi Press nanthapuramu				
	· Incom	e & Expenditure				
		2019 to 31-Mar : Salaries & Depre				
	1-Apr-2019 to	31-Mar-2020		1-Apr-2019 to	31-Mar-2020	
Pariculers	Total	Total	Pariculers	Total	Total	
Direct Expenses Admission Amount(Student Refarence)	4,00,000.00	1,03,93,169.50	Direct Incomes		1,37,76,666.00	
Admission Expenses	34,000.00		Interest on Bank FD's	23,29,490.00		
Avertaisement	57,000.00		Tution fee	1,14,06,947.00		
Audit Fees A/C	45,000.00		Interest on SB Account	40,229.00		
Bank Charges	8,907.50					
Electrac Repair & Maintaince	37,130.00					
Cultural Expences	4,210.00					
Computer& Printing & Maintainance	11,540.00					
Depreciation	15,56,409.00					
lectricity Power expences	1,18,509.00					
Garden Expences	8,500.00					
Bus insurance	1,89,233.00					
Bus Repair & Maintaince	4,06,958.00					
ncome TAX	6,897.00					
ndependance Expences	10,000.00					
nternet Bill Expences	• 13,097.00					
Aisc. Expenses	17,250.00					
VCC Expences	17,404.00					
Panchayath Taxes	74,481.00					
Petrol Expenses	5,300.00		State of the second			
Building Repaires and Maintainance	4,34,805.00					
alaries	66,61,250.00					
ports Expences	60,790.00					
Stationery	31,707.00		and a state of the second			
Taxes &licences Telephone Charges	18,840.00					
ravelling Charges	11,932.00 84,300.00					
Vater Expenses	67,720.00		A Contract of the second			
ndirect Expenses	07,720.00					
Excess of income over Expenditure		33,83,496.50				
fotal		1,37,76,666.00			1,37,76,666.00	
PRINCIPAL Sri Vani Degree & PG Colleg KANAN TAPURAMU. KANAN TAPURAMU. KANAN TAPURAMU. TA TA Date .	12/02	A Start S	untant D.No. 1	A KARTI artered Acco M.No. 2585 1/170-A, Su ANTAPUR-5	ountant 523 Ibash Road,	
A TANKAL CON						

#### **Audited Balance Sheet for the Year 2019-20**

Sri Vani Degree & PG College (19-20) NH44 Kakkalapalli Cross, Near Sakshi Press Ananthapuramu. Balance Sheet 1-Apr-2019 to 31-Mar-2020 Liabilities as at 31-Mar-2020 Assets as at 31-Mar-2020 Capital Account 2,89,30,090.02 Fixed Assets 1,44,06,325.70 Sri Vani Iducational Society (MBA Sec.) 2,89,30,090.02 Computer & Software 4,56,262.00 Furniture & Elec Fittings 8,16,620.00 Loans (Liability) Plant & Machinery 9,51,721.70 Vehicles 11,53,700.00 **Current Liabilities** 54,22,157.00 College Buildings 72,08,533.00 Sri Vani PG College Section 54,22,157.00 Degree & MBA College Extension Buil 38,19,489.00 Profit & Loss A/c Current Assets 1,99,45,921.32 Opening Balance Closing stock Current Period 33,83,496.50 Deposits (Asset) 50,17,236.00 18,630.00 52,44,591.00 Less: Transferred 33,83,496.50 Loans & Advances (Asset) Sundry Debtors Cash-in-hand 26,701.00 Bank Accounts 42,16,606.32 Sri Vani Degree College Section 54,22,157.00 3,43,52,247.02 Total 3.43.52.247.02 Total EDA KA 1 M PRINCIPAL College Sri Vani Degree & PS College ANANTAPURAMU. M.No 258523 Anantapu **MEDA KARTHIKEYA Chartered Accountant** M.No. 258523 D.No. 11/170-A, Subash Road, CCOUL ANANTAPUR-515 001. 15 jo REE & P

### Audited Schedules for the Year 2019-20

## 2020-21

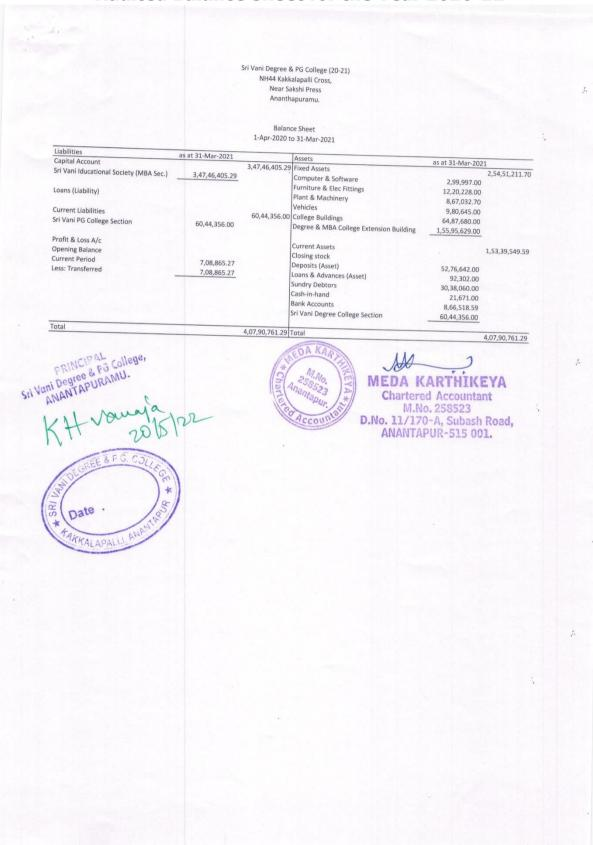
_				egree & PG Col			and the second second	
		FD	CED ASSETS SCH	EDULE & DEPRI	ECIATION THERI	EON		WDV AS ON
S.No	DESCRIPTION OF ASSETS	RATE	WDV AS ON 01.04.2019	ADDITIONS	DEDUCTIONS	TOTAL	DEPRECIATION	31.03.2020
	BLOCK "A" (Computers)							
1	Computers	40%	3,70,436.00	3,89,500.00		7,60,436.00	3,04,774.00	4,56,262.0
	BLOCK "B" (Furniture)							
1	Furniture (04.09.14)	10%	5,10,937.00	2,04,180.00		7,15,117.00	71,512.00	6,43,605.0
2	Library Books (Affter Sep '14)	10%	1,48,042.00	0.00		1,48,042.00	14,804.00	1,33,238.0
	Elc.instalation	10%	0.00	32,505.00		32,505.00	3,251.00	29,254.0
3	Water Filter	10%	11,692.00			11,692.00	1,169.00	10,523.0
			6,70,671.00	2,36,685.00		9,07,356.00	90,736.00	8,16,620.0
	BLOCK "C" (Plant & Machinery)							
1	Audio Mic	15%	37,094.70			37,094.70	5,564.00	31,530.7
2	Fire Extinguishers	15%	1,07,630.00	0.00		1,07,630.00	16,145.00	91,485.0
3	Submersible Pump (25.7.14)	15%	14,441.00			14,441.00	2,166.00	12,275.0
	Bus (No. Ap 02 tc 9882) Bus (No. Ap 02 TC 9155)(19.2.18)	15%	13,57,294.00			13,57,294.00	2,03,594.00	11,53,700.00
e	Lab Equipment	15%	5,07,409.00	93,743.00		6,01,152.00	83,142.00	5,18,010.0
	Projecter	15%	33,329.00	0.00		33,329.00	4,999.00	28,330.0
8	Inverter	15%	64,865.00	0.00		64,865.00	9,730.00	55,135.0
S	Bio - Metric	15%	17,297.00	0.00		17,297.00	2,595.00	14,702.0
10	) Thumb Scanner	15%	3,952.00	0.00		3,952.00	593.00	3,359.0
11	UPS	15%	13,875.00	1,64,970.00		1,78,845.00	26,827.00	1,52,018.0
12	Xerox Machine	15%	52,797.00			52,797.00	7,920.00	44,877.0
			22,09,983.70	2,58,713.00		24,68,696.70	3,63,275.00	21,05,421.7
	BLOCK "D"							
1	L New Buliding A/c	10%	77,08,217.00	2,98,540.00		80,06,757.00	7,98,224.00	
	2 Degree Buliding	10%	0.00	38,19,489.00		38,19,489.00		
			77,08,217.00	41,18,029.00	1	1,18,26,246.00	7,98,224.00	
	GRAND TOTAL (2):		1,09,59,807.70	50,02,927.00	0.00	1,59,62,734.70	15,56,409.00	
	GRAND TOTAL (1+2):		1,94,49,919.70	54,17,481.00		2,48,67,400.70	24,37,225.00	2,24,30,175.7



**Audited Financial Statements for the Year 2020-21** 

#### for the Year 2020-21

	Sri Vani Degree & PG Coll	ege ( 20-21)		
	NH44 Kakkalapalli	Cross		
	Near Sakshi Pre			
	Ananthapuram			
	Income & Expenditu	ire A/C		
	1-Apr-2020 to 31-Ma	ar 2021		
	(Including Salaries & Dep	reciations)		
Pariculers	1-Apr-2020 to 31-Mar-2021 Total Total		1-Apr-2020 to	31-Mar-2021
Direct Expenses		Pariculers	Total	Total
Admission Amount(Student Refarence)	<b>1,10,50,675.7</b> 50,000.00	3 Direct Incomes	A series and	1,17,54,541.00
Avertaisement	44,620.00	Tution fee		
Audit Fees A/C	43,000.00	Interest on SB Account	1,17,54,378.00	
Bank Charges	2,543.73	Account	163.00	
Electrac Repair & Maintaince	14,000.00			
Cultural Expences	760.00			
Computer& Printing & Maintainance	28,417.00			
Covid-19 Safty kits	40,322.00			
Depreciation Electricity Power expences	21,76,334.00			
Donations	1,76,128.00			
Garden Expences	2,00,000.00			
Bus insurance	13,070.00	Particulation (1981)		
Bus Repair & Maintaince	1,32,338.00			
ESIC Expences	2,60,830.00 12,203.00			
College Website Expences	3,213.00			
Fire renewal Expences	94,000.00			
Furniture Repairs & Maintanance	25,300.00			
Hostel Rent	8,00,000.00			
Internet Bill Expences	72,104.00			
Misc. Expenses	32,882.00			
NACC Expenses	4,900.00			
NCC Expences	1,713.00			
News Papers Bills Panchayath Taxes	3,770.00			
Building Repaires and Maintainance	78,205.00			
Salaries	85,999.00			
Printing & Xerox	63,16,847.00			
Petrol Expenses	1,100.00 6,500.00			
SKU Affiliations charges	1,35,000.00			
Sports Expences	800.00			
Stationery	99,568.00			
Telephone Charges	6,754.00			
Fravelling Charges	7,930.00			
Water Expenses	10,396.00			
Webinor Expences	69,129.00			
ndirect Expences				
xcess of income over Expenditure	7,08,865.27	the second second		
otal	1,17,59,541.00 1	Total	1	,17,54,541.00
		. 1.		
	ON KARTE	Ma.	1	
PRINCIPAL College, Vani Degree & PS College, ANANTAPURAMU.	130 117	MEDA KAP	THIKEY	
PKING & PO CONS	* M.No. 12	Chautowad /		
Vani Degree & Po Conto ANANTAPURAMU.	101 258Can 1"	M.No. 2		
ANANIM	Anantapur.	D.No. 11/170-A		d
1 11 100 100101	10	ANANTAPU	2-515 001	idy
Ktro	Ca Account	ANANTAPUT	010 001.	
REE & P.G. COL				
KHU CE & P.G. COLLED				
Gen *				
1/2/				
TATKALAPALU ANAMIAS				
* Dait				
FALL				
A ALAPALU A				
And a state of the				



#### Audited Balance Sheet for the Year 2020-21

#### Audited Schedules for the Year 2020-21

2021-22

#### Sri Vani Degree & PG College Books FIXED ASSETS SCHEDULE & DEPRECIATION THEREON WDV AS ON S.No DESCRIPTION OF ASSETS RATE 01.04.2020 WDV AS ON ADDITIONS DEDUCTIONS TOTAL BLOCK "A" (Computers) DEPRECIATION 31.03.2021 1 Computers BLOCK "B" (Furniture) 40% 4,56,262.00 32,800.00 4.89.062.00 1,89,065.00 2.99.997.00 2 Furniture (04.09.14) 10% 6,43,605.00 5,22,999.00 3 Library Books (Affter Sep '14) 11,66,604.00 1.05.510.00 10% 10,61,094.00 1.33.238.00 0.00 4 Elc.instalation 1,33,238.00 13,324.00 10% 29,254.00 1,19,914.00 0.00 5 Therormometer 29,254.00 2,925.00 10% 26.329.00 3.800.00 3.800.00 6 Water Filter 380.00 3,420.00 10% 10,523.00 10,523.00 1,052.00 9,471.00 8,16,620.00 5,26,799.00 BLOCK "C" (Plant & Machinery) 13,43,419.00 1,23,191.00 12,20,228.00 7 Audio Mic 15% 31,530.70 8 Fire Extinguishers 31.530.70 4,730.00 15% 91,485.00 26,800,70 0.00 91.485.00 9 Submersible Pump (25.7.14) 13,723.00 15% 12,275.00 77,762.00 10 Bus (No. Ap 02 tc 9882) 12,275.00 1,841.00 10,434.00 11 Bus (No. Ap 02 TC 9155)(19.2.18) 15% 11,53,700.00 11,53,700.00 1.73.055.00 9,80,645.00 12 Lab Equipment 15% 5,18,010.00 24,158.00 5,42,168.00 79,513.00 13 Projecter 4,62,655.00 15% 28,330.00 0.00 28,330.00 14 Inverter 4,249.00 24,081.00 15% 55,135.00 0.00 55,135.00 15 Bio - Metric 8,270.00 46,865.00 15% 14,702.00 0.00 16 Thumb Scanner 14,702.00 2,205.00 12,497.00 15% 3,359.00 2,200.00 17 New Printer (HP 1020 Plus) 5.559.00 669.00 4.890.00 15% 23,200,00 23,200.00 18 New Printer (LG) 3,480.00 19,720.00 15% 15.100.00 15,100.00 19 UPS 1.132.00 13,968.00 15% 1.52.018.00 1,52,018.00 22,803.00 20 Xerox Machine 1.29.215.00 15% 44,877.00 44,877.00 6,732.00 38,145.00 21,05,421.70 64,658.00 BLOCK "D" 21,70,079.70 3,22,402.00 18,47,677.70 1 College Buliding A/c 10% 72,08,533.00 72,08,533.00 7,20,853.00 2 Degree Buliding 64.87.680.00 10% 38,19,489.00 1,25,96,963.00 1,64,16,452.00 8,20,823.00 1,55,95,629.00 1,10,28,022.00 1,25,96,963.00 2,36,24,985.00 15,41,676.00 2,20,83,309.00 GRAND TOTAL (2): 1,44,06,325.70 1,32,21,220.00 21,76,334.00 2,54,51,211.70 2,76,27,545,70 GRAND TOTAL (1+2): 2,24,30,175.70 1,33,10,878.00 3,57,36,253.70 29,69,480.00 3,27,71,573.70

